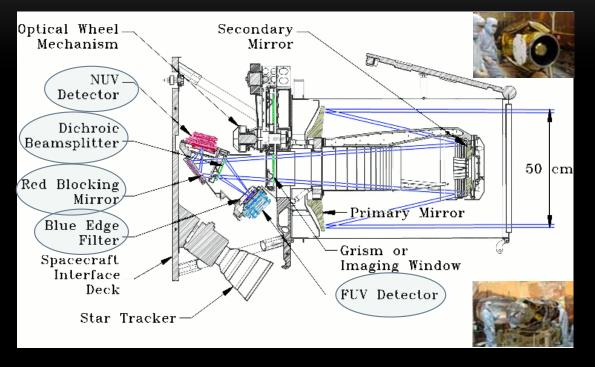
ULTRAVIOLET DETECTORS FOR LOW SURFACE BRIGHTNESS ASTRONOMY

Patrick Morrissey, Chris Martin, Steve Kaye, Nicole Lingner (Caltech) Shouleh Nikzad, Michael Hoenk, Blake Jacquot, Frank Greer (JPL) David Schiminovich, Erika Hamden (Columbia) Peter Pool (e2v)

OVERVIEW



Our group is operating the NASA Small Explorer GALEX, a UV all-sky survey mission now completing its eight year mission.


- Why the UV, why photon counting?
- Technologies for what's next.
- Results


WHY PHOTON COUNTING?


GALEX FUV ~ 2000 cps (1.25 deg FOV)

- About 1/2 is "background"
- 500 photons-s⁻¹-cm⁻²-sr⁻¹-Å⁻¹
- In a pixel (~1"), this translates to only
- ~1e-8 photons-s⁻¹-cm⁻²-Å⁻¹
- Even broad band, that's ~10⁻⁴ c-s⁻¹-pixel⁻¹
- Reasonable exposures are completely dominated by conventional CCD read noise at the 1 e⁻ level!

DARK UV SKY ENABLES FAINT DETECTIONS



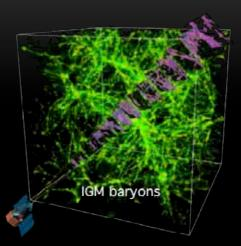




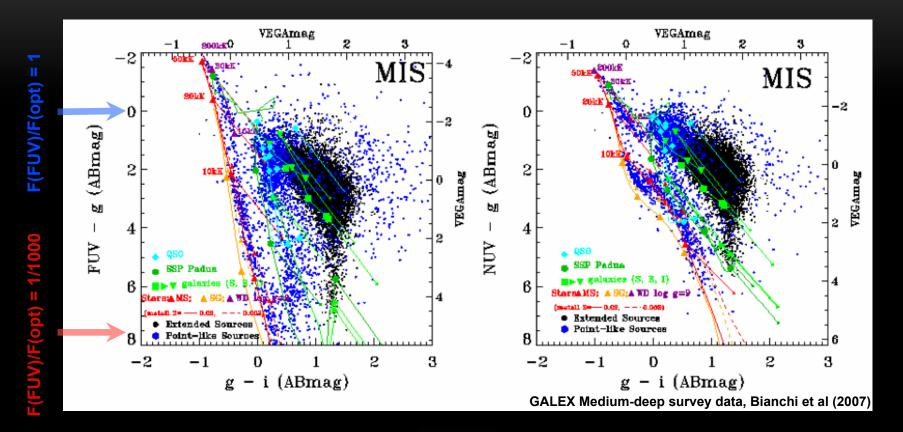
FOLLOW-ON MISSION GOALS

A small and affordable instrument size and weight with demonstrated and large sensitivity gain will improve selection odds.

- High QE requires AR-coated, δ-doped silicon
- Low noise requires L3 technology
- Red leak requirements are manageable
- Decreased sky background is desirable
 - Spectroscopy
 - ✓ IGM
 - All the things GALEX looks at, but in narrow bands for improved S/N



"Red Leak" Requirements



Nearly all objects that GALEX detects have 0.001<F(FUV)/F(opt)<1

The long wavelength filtering (red blocking) requirement for GALEX detected objects is <u>much less stringent</u> than generally quoted.

DELTA DOPING

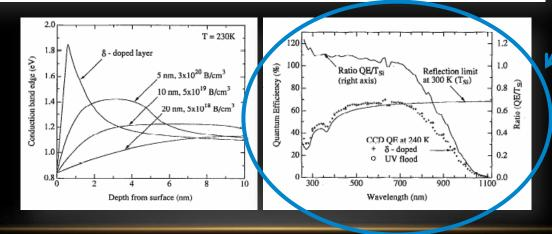
Growth of a delta-doped silicon layer by molecular beam epitaxy on a charge-coupled device for reflection-limited ultraviolet quantum efficiency

1992 Applied Physics Letters Michael E. Hoenk, Paula J. Grunthaner, Frank J. Grunthaner, and R. W. Terhune Center for Space Microelectronics Technology, Jet Propulsion Laboratory, California Institute of Technology, Pasadena, California 91109-8099

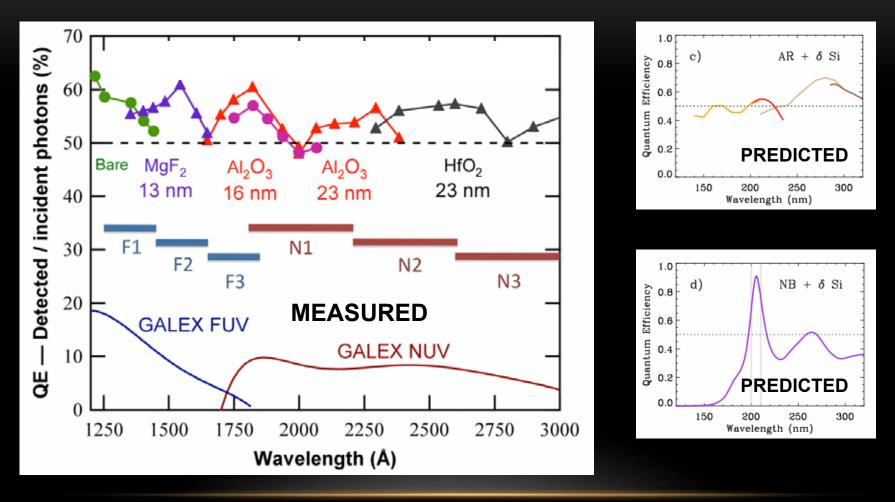
Masoud Fattahi and Hsin-Fu Tseng EG&G Reticon, 345 Potrero Avenue, Sunnyvale, California 94086

(Received 28 April 1992; accepted for publication 30 June 1992)

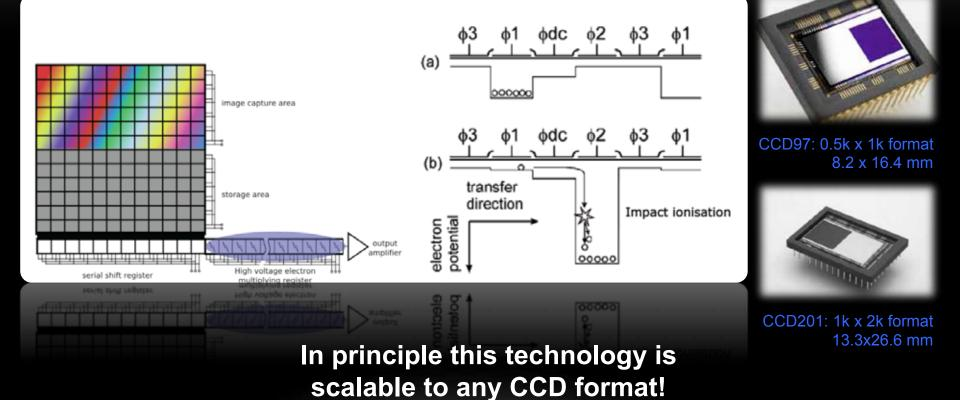
We have used low-temperature silicon molecular beam epitaxy to grow a δ -doped silicon layer on a fully processed charge-coupled device (CCD). The measured quantum efficiency of the δ -doped backside-thinned EG&G Reticon CCD is in agreement with the reflection limit for light incident on the back surface in the spectral range of 260–600 nm. The 2.5 nm silicon layer, grown at 450 °C, contained a boron δ -layer with surface density $\sim 2 \times 10^{14}$ cm⁻². Passivation of the surface was done by steam oxidation of a nominally undoped 1.5 nm Si cap layer. The UV quantum efficiency was found to be uniform and stable with respect to thermal cycling and illumination conditions.



δ DOPING ACHIEVES EXCELLENT QE



e2v L3 TECHNOLOGY ENABLES PHOTON COUNTING



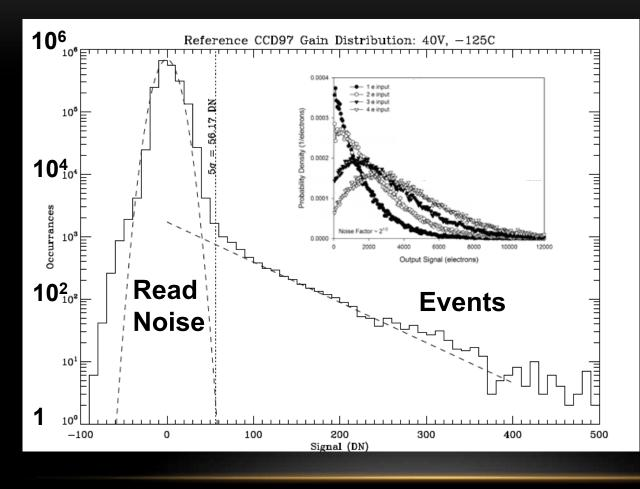
22 - 23 September 2011

CONFIGURABLE L3 GAIN REGISTER PROVIDES WIDE DYNAMIC RANGE

There are 3 primary, configurable modes of operation:

- 1. Conventional Mode
 - Gain stage deactivated
 - Normal, direct-imaging CCD characteristics dominated by read noise
- 2. Analog mode with electron multiplication
 - Gain stage is active 30-50V (G~10-100)
 - Read noise is reduced dramatically, even with high frame rates
 - Data is otherwise read out conventionally
 - Uncertainty between the gain and number of input counts leads to $\sqrt{2}$ reduction in signal-to-noise ratio
- 3. Photon counting mode
 - Gain stage fully active 40-50V (G~1000)
 - Data is read through a discriminator typically set at 5σ read noise
 - Because all events are assumed to be the result of a single electron detection, $\sqrt{2}$ noise is completely eliminated!

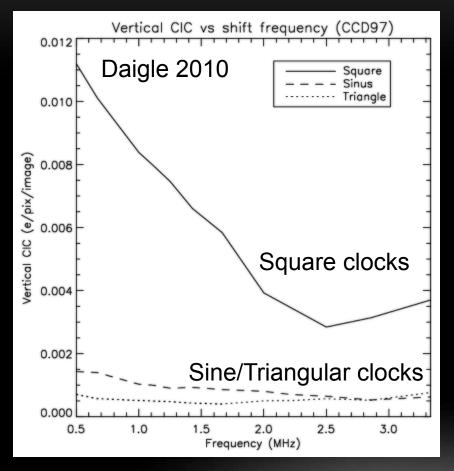
L3 TECHNOLOGY REBALANCES CONVENTIONAL CCD NOISE SOURCES



Sources:

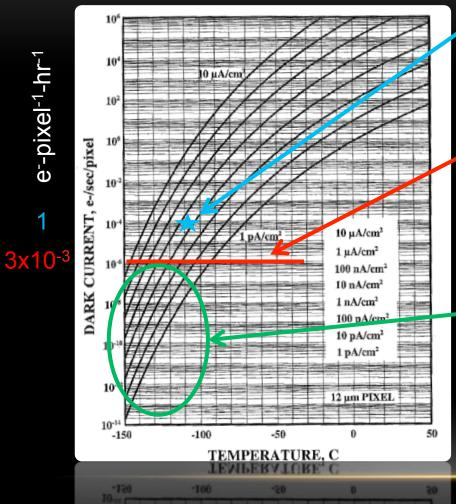
- Read Noise
- CIC
- Dark Current

CLOCK SHAPING REDUCES CIC



- Clock Induced Charge (CIC) is the "new" dark current.
- CIC is produced ONLY during readout.
- CIC exists in conventional CCD cameras, but is negligible compared to read noise.
- Longer frame times reduce this contribution
- Commercial controllers (e.g. NuVu) are ALREADY available with refined clock shaping engineered to minimize this noise source.

DARK CURRENT

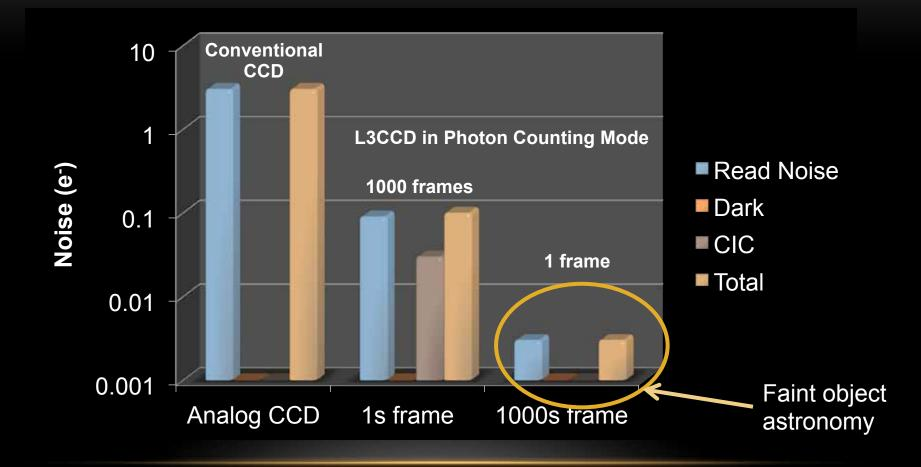


e2v non-inverted,
back-illuminated
CCD (measured)

GALEX FUV ~0.7 c-s⁻¹-cm⁻²


There is plenty of parameter space available to drive the silicon dark below typical photocathode values. This parameter space can also be used to maintain the low dark rate as the device ages.

OPTIMIZING FOR PHOTON COUNTING PERFORMANCE



DELTA-DOPED L3 DETECTORS CAN IMPROVE UV PERFORMANCE BY AN ORDER OF MAGNITUDE

e2v L3 Technology



Data Flow Storage Area

Serial register

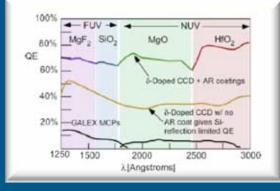
Extended serial register (50V)

Amplified data is sent to a photon counting discriminator, eliminating read noise.

New technology from e2v enables high QE
CCD imaging and zero read noise photon
counting.
A Low Light Level (L3)
extended serial register
operating at elevated
voltage (~50V) amplifies
signals well above the
level of the read noise.

L3 functional diagram UV Photons

JPL Delta Doping



JPL Delta Doping technology sensitizes L3 CCDs to the ultraviolet.
A 10X improvement in performance is possible over existing MCP detectors.



Wafer Polish

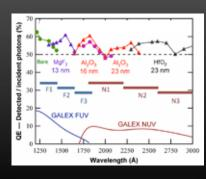


Wafer Thinning



MBE/Delta Doping

UV L3 CCD Summary				
Performance			Now	2020
	Format		0.5k x 1k	4k x 4k
	Photon Counting		✓	\checkmark
	QE	1216 Å	60%	>80%
		2000 Å	50%	
		3000 Å	55%	
		6000 Å	80%	
	CIC		0.001 e ⁻ -px ⁻¹ -fr ⁻¹	<0.001 e ⁻ -px ⁻¹ -fr ⁻¹
	Dark		<1 e ⁻ -px ⁻¹ -hr ⁻¹	<0.001 e ⁻ -px ⁻¹ -hr ⁻¹
	Dynamic Range		Configurable by frame rate, up to 0.1 e ⁻ -px ⁻¹ -fr ⁻¹	
	Energy Resolution		×	×
	Curvature		Possible	\checkmark
	High Voltage		50 V	50 V
	TRL		4	>6 (\$2M, 2 years)
Risk	Cooling		150 K	
	Contamination		Materials Selection, Monthly Thermal Cycle	
	Radiation		SAA-avoiding, Low Earth Orbit, Frame Stacking	
	Red Leak		Spectroscopy/Coatings	
	Cost		Industry Leverage	

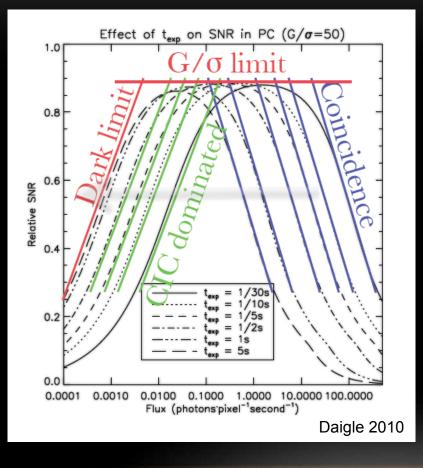






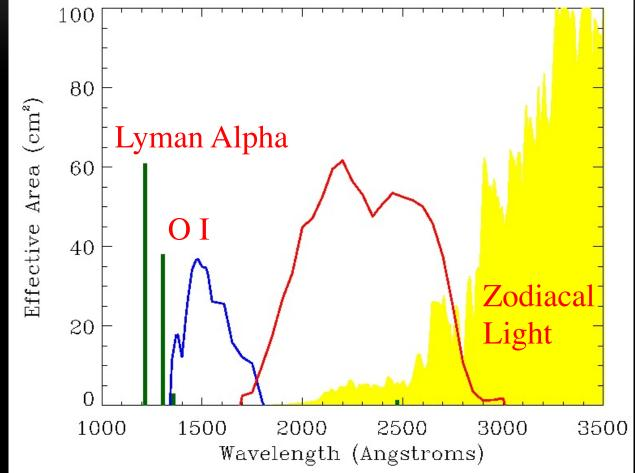
BACKUP SLIDES

L3 CCD NOISE LIMITS



- Fundamental noise sources at the faint end and saturation at the bright end limit all photon counting detectors.
- Parameters can be optimized for the flux regime of interest.
- Cold operation allows extremely low flux detection.
- Long integrations have an equivalent effect.

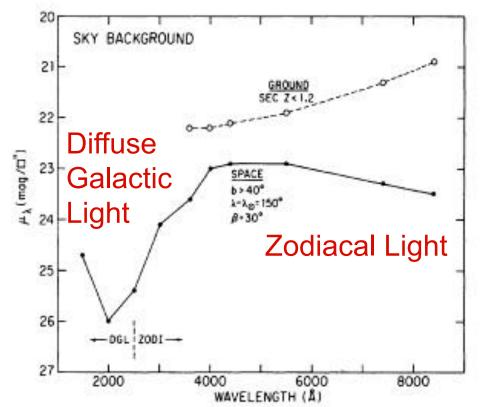
GALEX UV COATINGS



For sky background-limited observations...

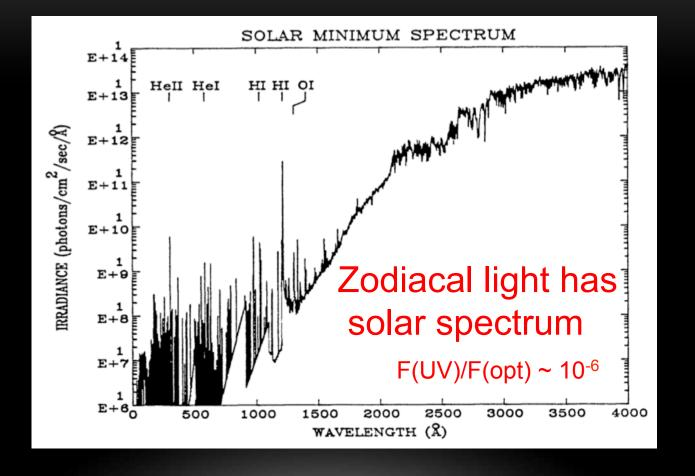
F(UV)/F(opt)~0.01

Background in the FUV is not dominated by zodiacal light



O'Connell (1996)

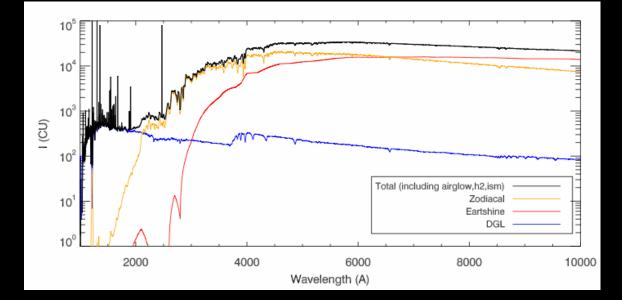
For sky background-limited observations...



For sky background-limited observations...

F(UV)/F(opt)~0.01

Background in the FUV is not dominated by zodiacal light



For sky background-limited spectroscopy...

...a single grating is sufficient

Realistic simulation of diffuse backgrounds for UV integral field spectrograph (with sensitivities sufficient to detect IGM emission).

Background is dominated by astrophysical backgrounds (not instrumental e.g., scattering, red leak, etc.)

